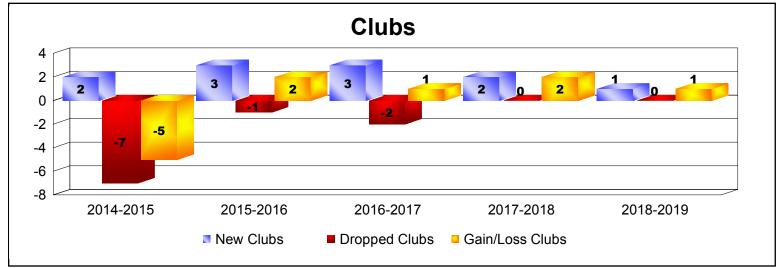
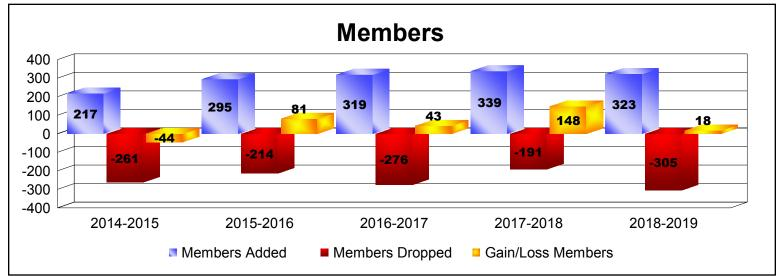
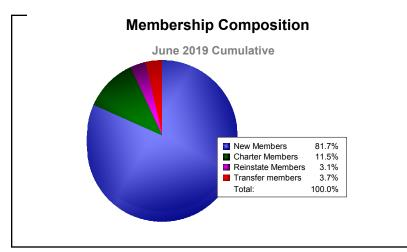
District LB 4

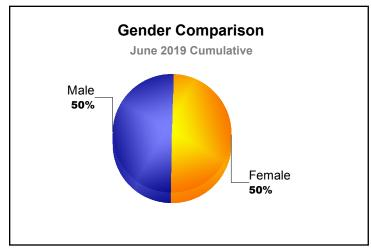
As of June 2019 Cumulative

Year	New Clubs	Dropped Clubs	Gain/ Loss Clubs	New Members	Charter Members	Reinstate Members	Transfer Members	Total Member Added	Total Members Dropped	Gain/ Loss Members
2014-2015	2	-7	-5	146	58	9	4	217	-261	-44
2015-2016	3	-1	2	201	76	9	9	295	-214	81
2016-2017	3	-2	1	222	79	9	9	319	-276	43
2017-2018	2	0	2	264	54	15	6	339	-191	148
2018-2019	1	0	1	264	37	10	12	323	-305	18
Average	2	-2	0	219	61	10	8	299	-249	49









MBR0065 Page 1 of 1 10/3/2019 3:07:40PM